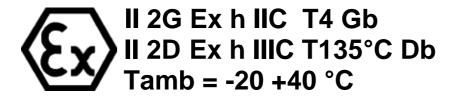


manual addendum STONEX







Reference list:

Norm (last issue)	Title
11)Ir /1114/34/FII	Equipment and Protective systems intended for use in Potentially Explosive Atmospheres. Safety requirements
IEN 190/1EC 000/3-30:2010	Explosive atmospheres – Part 36: Non-electrical equipment for explosive atmospheres – Basic method and requirements
	Explosive atmospheres – Part 37: Non-electrical equipment for explosive atmospheres – Non-electrical type of protection constructional safety "c", control of ignition sources "b", liquid immersion "k"
EN 1127-1:2019	Explosive atmospheres – Explosion prevention and protection – Part 1:Basic concepts and methodology

Field of application

The person authorized to do the work is responsible for the Atex zones.

He must follow the standard EN60079-14 and EN 60079-19 (whenever their application is possible) when choosing the suitable gearbox.

Conformity declaration

The conformity declaration reported in this addendum, is the document that testifies the product conformity to the Directive 2014/34/EU.

The validity of such certificate is related to the respect of the instructions specified in the use and maintenance manual. Of particular importance are the prescriptions concerning the working conditions and the selection of the gearbox.

ATEX admitted working conditions

Ambient temperature between -20°C and +40°C.

Input shaft rotation mustn't be higher than 1500rpm.

The instructions in the manual attached to the gearbox must be followed relative to the installation, use and periodic maintenance.

Eventual dust deposit mustn't have a thickness more than 5mm.

Gearbox selection

The selection must take into consideration the service factor (see the latest catalogue revision, uploaded on www.motive.it)

It must be verified that $M_{r2} x f_s x f_{tp} \le M_{n2}$ where:

- M_{r2} = torque that is requested by the application on the output shaft of gearbox
- M_{n2} = rated output torque of the gearbox
- f_s = service factor
- f_{tp} = corrective factor that permits to take into consideration the ambient temperature effect, shown in the following chart:

Load type	Ambient temperature		
Load type	20°C	30°C	40°C
a. smooth operation	1,00	1,00	1,06
b. moderate loads	1,00	1,02	1,12
c. heavy loads	1,00	1,04	1,17



The maximum operating time limit of the bearings in an ATEX gearbox, at the maximum radial and axial loads established in the manual and after the correct dimensioning, is 10.000 hours. Beyond this deadline the gearbox will have to be replaced in order to avoid fatigue failure events.

Every 3.000 working hours, and at least every 6 months:

- check oil level:
- clean external surfaces and the ventilation air passages;
- clean the breather plug air passage;
- check visually the absence of leakage from seals visually;
- for gear units with a torque arm, check the rubber buffer and change it, if necessary.

Every 10.000 working hours, and at least every 3 years:

- change synthetic oil (with mineral oil, always follow standard instructions);
- replace anti-friction bearing grease of open bearings not touched by oil (for instance, taper roller bearings with nilos).

The maximum operating time limit of bearings in an ATEX gearbox is 20.000 hours.

In the gearing and bearing dimensioning calculations, the maximum axial and radial loads in input and output to the gearbox must be considered. These values (according to appropriate safety factors) must be checked by the user in order to avoid improper use of the devices (for example excessive overhang loads).

For gearboxes equipped with level inspection plug (it's defined in the instruction manual the only permitted installation positions, that don't compromise the gearbox safety during any condition of use) the guarantee of a different installation from the horizontal (standard) is admissible, only if:

- from the level plug, during operation, there is always a correct oil level inside the gearbox;
- the viscosity characteristics of the oil are in accordance with the instruction manual.

Installation, maintenance, testing before entry into service, removal and all operations requiring an exposed operator must be carried out in a non-explosive environment.

The belt/chain mating must be such as to prevent slippage and localized overheating.

The belts chosen must guarantee the load drainability property (surface resistance < $1G\Omega$).

The chains must be chosen with materials compatible with the pinions on which they will mesh, in order not to generate sparks of mechanical origin.

The gearbox can't be re-painted; if this happens, it's mandatory the use of conductive paints to avoid electrostatic charges on the surface.

The lubricant must be the one indicated by Motive (see paragraph "Lubrication" in the gearbox technical manual). The viscosity and chemical composition of the lubricant must:

- prevent the potentially explosive atmosphere from coming into direct contact with potential ignition trigger sources;
- not directly produce an explosive atmosphere on any potential sources of ignition. This includes voids, bubbles or
 mists caused by the action of shaking moving parts in service and / or a chemical reaction between the lubricant and
 the materials used in the construction of the equipment;
- not be itself a source of ignition (for example the production of residues prone to self-employed heating).

WARNING: Clean the gearbox with wet or antistatic cloth only.



Installation precautions

For the installation of the gearbox please consider the following:

- Make sure that the BOX unit is correctly secured to avoid vibrations;
- If shocks or overloads are expected, install hydraulic couplings, clutches, electronic torque limiters, control units, etc;
- For a satisfactory gearbox performance, it is essential to align correctly the motor and the driven machine;
- Whenever possible, we suggest to interpose flexible couplings;
- Align with precision the eventual outboard bearing, because any misalignment would cause high overloads, with a subsequent rupture of a bearing or the shaft;
- Before starting up the machine, make sure that the oil level is conform to the mounting position specified for the STON unit by checking the level plug;
- For outdoors installation provide adequate guards in order to protect the drive from rainfalls as well as direct sun radiation;
- It is recommended to clean and lubricate the connection shafts with grease having a copper base in order to avoid fretting corrosion and seizure.
 - Copper, in fact, being very malleable, is like a barrier against the direct contact between two similar metals. Otherwise, you can use a grease having high viscosity base oil which remains particularly adhesive;
- Whenever there are outer loads, it is recommended to use pins and positive stops;
- Self-locking adhesives should be used on the bolts and joining surfaces of the machine frame to prevent gearbox and driven machine to get loose;
- It is recommended to avoid to fit cantilever pinions. If this is not possible, minimize the distance between pinion and output shaft to avoid excessive radial loads;
- Set pre-loading of belts and chains to the minimum;
- Never use the hammer for mounting/dismantling of the jeyed parts, but use the tapped holes provided on the head of the shafts:
- For a smooth and silent working, it is recommended the use of Motive motors.



PECULIAR FEATURES OF STON Ex GEARBOX

User manual + addendum

plug and filler plug

made of steel with

gasket

Breather plug supplied with valve

Limited surface temperature

Low percentage of magnesium

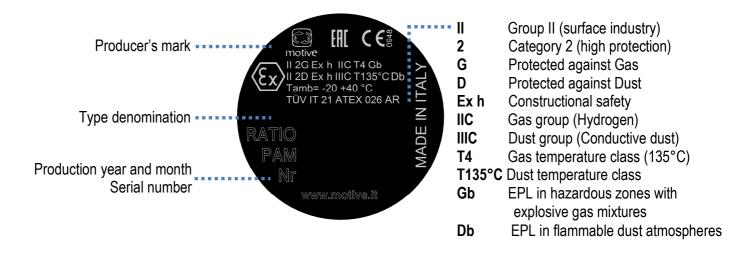
High mechanical resistance to impact

No creeping metallic element

Absence of plastic parts able to accumulate electrostatic charges or, otherwise, shielded

Breather plug, level

PLATE



Filled with synthetic

oils and greases





Motive s.r.l.
Via Le Ghiselle, 20
25014 Castenedolo (BS)
Tel.: +39 030 2677087
Fax: +39 030 2677125
motive@motive.it
www.motive.it

Declaration of EU conformity

Motive srl based in Castenedolo (BS) - Italy

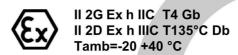
declares as manufacturer, under its own exclusive responsibility, that its range of gearboxes series:

BOX, ENDURO, ROBUS, STADIO, STON

complies with the following directives and standards:

• EC Directive **2014/34/EU**: concerning "equipment and Protective systems intended for use in Potentially Explosive Atmospheres"

Marking:



Voluntary type examination certificate number (edit by TÜV Italia, Notified Body Number 0948): TÜV IT 21 ATEX 026 AR Rev.1

as in accordance to the European Standards:

- EN ISO/IEC 80079-36:2016 Explosive atmospheres Part 36: Non-electrical equipment for explosive atmospheres Basic method and requirements
- EN ISO/IEC 80079-37:2016 Explosive atmospheres Part 37: Non-electrical equipment for explosive atmospheres – Non-electrical type of protection constructional safety "c", control of ignition sources "b", liquid immersion "k"
- EN 1127-1:2019 Explosive atmospheres Explosion prevention and protection Part 1:Basic concepts and methodology

The machines are supplied without electrical connections to the control panels or any pneumatic and hydraulic supply connections.

It is therefore forbidden to use them until the plant into which they are incorporated has been declared as compliant with the provisions of the Machinery Directive **2006/42/EC** and Directive **2014/34/EU** and plant's analysis was not done as compliant with Directive **99/92/EC**.

Castenedolo, 20th May 2021 The legal Representative





AVVISO DI RICEVIMENTO [1] ACKNOWLEDGEMENT OF RECEIPT

Apparecchiature o Sistemi di Protezione destinati ad essere utilizzati in [2] atmosfere potenzialmente esplosive Direttiva 2014/34/UE Equipment or Protective System or Component intended for use in potentially explosive atmospheres Directive 2014/34/EU

- Numero dell'avviso di ricevimento: TÜV IT 21 ATEX 026 AR Rev.1 Acknowledgement of receipt number:
- [4] Apparecchiatura o sistema di protezione: Equipment or protective system:

RIDUTTORE A VITE SENZA FINE Serie BOX WORM GEARBOX Series BOX RIDUTTORE ORTOGONALE Serie ENDURO BEVEL HELICAL GEARBOX Series ENDURO RIDUTTORE COASSIALE Serie ROBUS IN-LINE HELICAL GEARBOX Series ROBUS PRE-COPPIA Serie STADIO PRE-STAGE Series STADIO RIDUTTORE PENDOLARE Serie STON PARALLEL SHAFT GEARBOX Series STON

II 2G Ex h IIC T4 Gb II 2D Ex h IIIC T135°C Db Tamb=-20 +40 °C

Identificazione del fascicolo tecnico data dal richiedente: Technical file reference given by applicant:

FASCICOLO TECNICO RIDUTTORI ATEX 2GD FT_RIDEX2GD (Rev.01 - 11/05/2021) ATEX 2GD GEARBOXES TECHNICAL FILE FT_RIDEX2GD (Rev.01 - 11/05/2021)

Richiedente / Applicant: MOTIVE S.r.I. [6]

Via Le Ghiselle 20 IT - 25014 CASTENEDOLO (BS)

Costruttore / Manufacturer: MOTIVE S.r.I. [7] Via Le Ghiselle 20 IT - 25014 CASTENEDOLO (BS)

II TÜV Italia, organismo notificato nº 0948 in conformità Direttiva 2014/34/UE del Consiglio dell'Unione Europea del 26 Febbraio 2014, avvisa il richiedente di aver ricevuto il fascicolo tecnico relativo all'apparecchiatura o sistema di protezione sopra citato in accordo alla procedura definita all'articolo 13 paragrafo 1-b-ii della Direttiva 2014/34/UE. TÜV Italia, notified body n° 0948 in accordance with the Council Directive 2014/34/EU of 26 February 2014, notifies to the applicant to have received the technical file relates to the equipment or protective system above mentioned according to procedure defined to Article 13 paragraph 1-b-ii of the Directive 2014/34/EU.

Data prima emissione / First issue date: 17/03/2021

Data emissione / Issue date: 20/05/2021 Data scadenza / Expiry date: 16/03/2031

TÜV ITALIA Sri

Organismo Notificato No. 0948 Notified Body, No. 0948



PRD N° 081B

Membro degli Accordi di Mutuo Ri EA, IAF e ILAC Signatory of EA, IAF and ILAC Mutual Recognition Agreements





Questa dichiarazione può essere riprodotta solo integralmente e senza alcuna variazione. This declaration may only be reproduced in its entirety and without any change.

PEX-01-M043_r06_del 29/03/2018

TÜV Italia • Gruppo TÜV SÜD • Via Carducci 125, Pal. 23 • 20099 Sesto San Giovanni (MI) • Italia • www.tuvsud.com/it **TÜV**®





Motive s.r.l.
Via Le Ghiselle, 20
25014 Castenedolo (BS)
Tel.: +39 030 2677087
Fax: +39 030 2677125
motive@motive.it
www.motive.it

Декларация соответствия UA

Motive srl с главным офисом в Castenedolo (BS) – Italy (Италия)

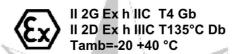
заявляет как производитель под свою исключительную ответственность, что его продкция редукторов:

BOX, ENDURO, ROBUS, STADIO, STON

соответствует следующим директивам и стандартам:

 Директива ЕС 2014/34/UE: относительно «оборудования и защитных систем, предназначенных для использования в потенциально взрывоопасных средах»

Маркировка:



Номер сертификата добровольной проверки типа (отредактировал CEPTIC-ЦЕНТР, номер нотифицированного органа UA.TR.115): СЦ 21.A.0014-1

как по украинским стандартам:

- ДСТУ EN ISO 80079-36:2017 Среды взрывоопасны. Часть 36. неэлектрических оборудования для взрывоопасных атмосфер. Основной метод и требования
- ДСТУ EN ISO 80079-37:2017 Среды взрывоопасны. Часть 37. неэлектрических оборудования для взрывоопасных атмосфер. Неэлектрических степень защиты с помощью конструкционной безопасности «с», управление источником возгорания «b», погружение в жидкость «k»
- ДСТУ EN 1127-1:2018 Взрывоопасная среда. Предотвращение взрывов и защита от взрывов. Часть 1. Основные концепции и методология

Машины поставляются без электрических подключений к панелям управления или без каких-либо пневматических и гидравлических подключений.

Поэтому запрещено использовать их до тех пор, пока завод, в который они включены, не будет объявлен соответствующим положениям Директивы по машинному оборудованию **2006/42/EC** и Директивы **2014/34/UE**, а анализ предприятия не был проведен как соответствующий Директиве **99/92/EC**.

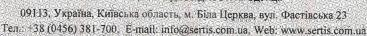
Castenedolo, 11 мая 2021 г. Юридический представи ель





TOB «CEPTIC-LIEHTP»

ОРГАН З ОЦІНКИ ВІДПОВІДНОСТІ ПРОДУКЦІЇ





(1) ПОВІДОМЛЕННЯ ПРО ОТРИМАННЯ ТЕХНІЧНОЇ ДОКУМЕНТАЦІЇ НА ОБЛАДНАННЯ

- (2) Технічний реглямент обладнання та захисних систем, призначених для використання в потенційно вибухонебезпечному середовищі (постанова КМУ від 28 грудня 2016 р. № 1055)
- (3) Номер повідомлення: СП 21.А.0014-1

Номер видання: 1

- (4) Обладнання: Механічні редуктори Motive серій BOX, STON, ENDURO, ROBUS, STADIO
- (5) Заявник: Motive s.r.l.

Via Le Ghiselle, 20 - 25014 Castenedolo (BS), Italy

- (6) Виробник: Motive s.r.l. Via Le Ghiselle, 20 - 25014 Castenedolo (BS), Italy
- (7) ТОВ «СЕРТІС-ЦЕНТР», орган з оцінки відповідності за реєстраційним номером UA.TR.115, призначений виконувати роботи з оцінки відповідності продукції вимогам Технічного регламенту, затвердженого постановою КМУ від 28 грудня 2016 р. № 1055, повідомляє що згідно з вимогами пункту 39, підпункту 2 Технічного регламенту отримав та прийняв на зберігання технічну документацію, яка розроблена виробником згідно з пунктом 2 додатка 8 Технічного регламенту МОДУЛЬ А (внутрішній контроль виробниктва).
- (8) Технічна документація подана в орган з оцінки відповідності за заявкою № 013 A/03-21 від 01.03.2021 р. та складається з І пакувальної(-их) одиниці(-ць). Отримана технічна документація упакована і запечатана та не підлягає розкриванню, розгляданню та оцінюванню органом з ощінки відповідності.
- (9) Отримана технічна документація зареєстрована та буде зберігатися в органі з оцінки відповідності під номером № СЦ 21.А.0014 до 10.05.2031 р. (10 років), після чого, за запитом виробника або уповноваженого представника, буде повернута або знищена, або її зберігання буде продовжено.
- (10) Отримана технічна документація може бути передана органом оцінки відповідності до органів державного ринкового нагляду, за відповідним запитом, згідно з дночим законодавством України.

Дата первинного видання повідомлення: 11.05.2021 р.

Керівник органу з оцінки відповідност

К.В. Меженков

м. Біла Церква, 11.05.2021 р.

Аркуш 1 з 1

Це повідомлення може бути відтворене лише повністю та без змін,

ФСУ 7 7-13 (редакція 3) 09.12.2019